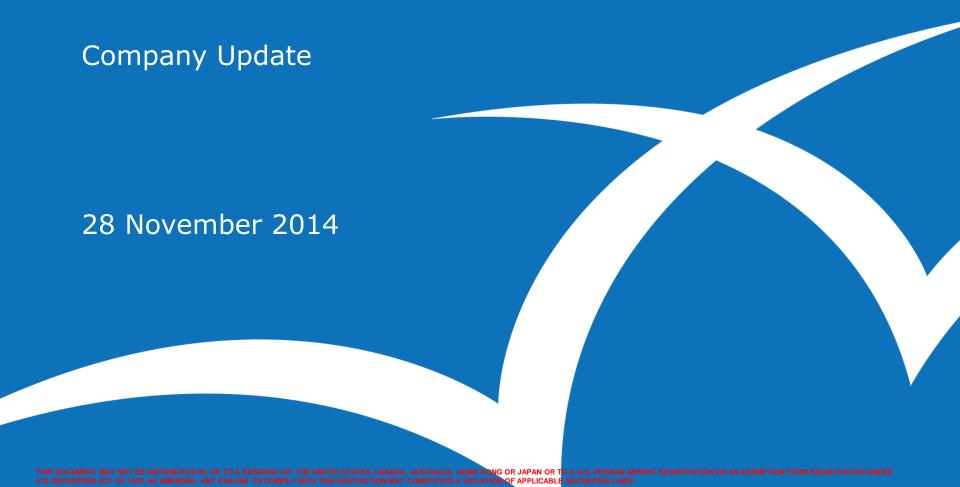
NOT FOR REPRODUCTION OR DISTRIBUTION. THIS DOCUMENT MAY NOT BE DISTRIBUTED IN, OR TO ANY PERSON RESIDENT IN THE U.S., CANADA, AUSTRALIA OR JAPAN OR TO ANY AMERICAN CITIZEN EXCEPT PURSUANT TO AN EXEMPTION FROM THE REGISTRATION REQUIREMENTS OF THE U.S. SECURITIES ACT. ANY FAILURE TO COMPLY WITH THESE RESTRICTIONS MAY CONSTITUTE A VIOLATION OF APPLICABLE SECURITIES LEGISLATION

# SeaBird Exploration



# Important information

This Presentation has been produced by SeaBird Exploration Plc (the "Company" or "Seabird") with assistance from ABG Sundal Collier Norge ASA and RS Platou Markets AS (the "Managers") solely for use at the presentation to investors held in connection with the proposed USD [35] million share issue by the Company (the "Transaction") and may not be reproduced or redistributed, in whole or in part, to any other person.

This presentation is strictly confidential and may not be reproduced or redistributed, in whole or in part, to any other person. To the best of the knowledge of the Company and its Board of Directors, the information contained in this Presentation is in all material respect in accordance with the facts as of the date hereof, and contains no material omissions likely to affect its import. However, no representation or warranty (express or implied) is made as to, and no reliance should be placed on, any information, including projections, estimates, targets and opinions, contained herein, and no liability whatsoever is accepted as to any errors, omissions or misstatements contained herein, and, accordingly, none of the Managers or any of its parent or subsidiary undertakings or any such person's officers or employees accepts any liability whatsoever arising directly or indirectly from the use of this Presentation. This Presentation contains information obtained from third parties. Such information has been accurately reproduced and, as far as the Company is aware and able to ascertain from the information published by that third party, no facts have been omitted that would render the reproduced information to be inaccurate or misleading.

This document contains certain forward-looking statements relating to the business, financial performance and results of the Company and/or the industry in which it operates. Forward-looking statements concern future circumstances and results and other statements that are not historical facts, sometimes identified by the words "believes", expects", "predicts", "intends", "projects", "plans", "estimates", "aims", "foresees", "anticipates", "targets", and similar expressions. The forward-looking statements contained in this Presentation, including assumptions, opinions and views of the Company or cited from third party sources are solely opinions and forecasts which are subject to risks, uncertainties and other factors that may cause actual events to differ materially from any anticipated development. None of the Company or the Managers or any of their parent or subsidiary undertakings or any such person's officers or employees provides any assurance that the assumptions underlying such forward-looking statements are free from errors nor does any of them accept any responsibility for the future accuracy of the opinions expressed in this Presentation or the actual occurrence of the forecasted developments. The Company assumes no obligation, except as required by law, to update any forward-looking statements or to conform these forward-looking statements to our actual results. This Presentation must be viewed only in connection with the Company's separately distributed earnings releases and other notices by the Company

AN INVESTMENT IN THE COMPANY INVOLVES RISK, AND SEVERAL FACTORS COULD CAUSE THE ACTUAL RESULTS, PERFORMANCE OR ACHIEVEMENTS OF THE COMPANY TO BE MATERIALLY DIFFERENT FROM ANY FUTURE RESULTS. PERFORMANCE OR ACHIEVEMENTS THAT MAY BE EXPRESSED OR IMPLIED BY STATEMENTS AND INFORMATION IN THIS PRESENTATION, INCLUDING, AMONG OTHERS, RISKS OR UNCERTAINTIES ASSOCIATED WITH THE COMPANY'S BUSINESS, SEGMENTS, DEVELOPMENT, GROWTH MANAGEMENT, FINANCING, MARKET ACCEPTANCE AND RELATIONS WITH CUSTOMERS, AND, MORE GENERALLY, GENERAL ECONOMIC AND BUSINESS CONDITIONS, CHANGES IN DOMESTIC AND FOREIGN LAWS AND REGULATIONS, TAXES, CHANGES IN COMPETITION AND PRICING ENVIRONMENTS, FLUCTUATIONS IN **CURRENCY EXCHANGE RATES AND INTEREST RATES AND OTHER FACTORS.** 

SHOULD ONE OR MORE OF THESE RISKS OR UNCERTAINTIES MATERIALISE, OR SHOULD UNDERLYING ASSUMPTIONS PROVE INCORRECT, ACTUAL RESULTS MAY VARY MATERIALLY FROM THOSE DESCRIBED IN THIS PRESENTATION. THE COMPANY DOES NOT INTEND, AND DOES NOT ASSUME ANY OBLIGATION, TO UPDATE OR CORRECT THE INFORMATION INCLUDED IN THIS PRESENTATION.

## Important information con't.

AN INVESTMENT IN THE COMPANY INVOLVES RISK, AND SEVERAL FACTORS COULD CAUSE THE ACTUAL RESULTS, PERFORMANCE OR ACHIEVEMENTS OF THE COMPANY TO BE MATERIALLY DIFFERENT FROM ANY FUTURE RESULTS, PERFORMANCE OR ACHIEVEMENTS THAT MAY BE EXPRESSED OR IMPLIED BY STATEMENTS AND INFORMATION IN THIS PRESENTATION, INCLUDING, AMONG OTHERS, RISKS OR UNCERTAINTIES ASSOCIATED WITH THE COMPANY'S BUSINESS, SEGMENTS, DEVELOPMENT, GROWTH MANAGEMENT, FINANCING, MARKET ACCEPTANCE AND RELATIONS WITH CUSTOMERS, AND, MORE GENERALLY, GENERAL ECONOMIC AND BUSINESS CONDITIONS, CHANGES IN DOMESTIC AND FOREIGN LAWS AND REGULATIONS, TAXES, CHANGES IN COMPETITION AND PRICING ENVIRONMENTS, FLUCTUATIONS IN CURRENCY EXCHANGE RATES AND INTEREST RATES AND OTHER FACTORS.

SHOULD ONE OR MORE OF THESE RISKS OR UNCERTAINTIES MATERIALISE, OR SHOULD UNDERLYING ASSUMPTIONS PROVE INCORRECT, ACTUAL RESULTS MAY VARY MATERIALLY FROM THOSE DESCRIBED IN THIS PRESENTATION. THE COMPANY DOES NOT INTEND, AND DOES NOT ASSUME ANY OBLIGATION, TO UPDATE OR CORRECT THE INFORMATION INCLUDED IN THIS PRESENTATION.

IN RELATION TO THE UNITED STATES AND U.S. PERSONS, THIS PRESENTATION IS STRICTLY CONFIDENTIAL AND IS BEING FURNISHED SOLELY IN RELIANCE ON APPLICABLE EXEMPTIONS FROM THE REGISTRATION REQUIREMENTS UNDER THE U.S. SECURITIES ACT OF 1933, AS AMENDED. THE SHARES HAVE NOT AND WILL NOT BE REGISTERED UNDER THE U.S. SECURITIES ACT OR ANY STATE SECURITIES LAWS, AND MAY NOT BE OFFERED OR SOLD WITHIN THE UNITED STATES, OR TO OR FOR THE ACCOUNT OR BENEFIT OF U.S. PERSONS, UNLESS AN EXEMPTION FROM THE REGISTRATION REQUIREMENTS OF THE U.S. SECURITIES ACT IS AVAILABLE. ACCORDINGLY, ANY OFFER OR SALE OF SHARES WILL ONLY BE OFFERED OR SOLD (I) WITHIN THE UNITED STATES, OR TO OR FOR THE ACCOUNT OR BENEFIT OF U.S. PERSONS, ONLY TO QUALIFIED INSTITUTIONAL BUYERS ("QIBS") IN OFFERING TRANSACTIONS NOT INVOLVING A PUBLIC OFFERING AND (II) OUTSIDE THE UNITED STATES IN OFFSHORE TRANSACTIONS IN ACCORDANCE WITH REGULATION S. ANY PURCHASER OF SHARES IN THE UNITED STATES, OR TO OR FOR THE ACCOUNT OF U.S. PERSONS, WILL BE DEEMED TO HAVE MADE CERTAIN REPRESENTATIONS AND ACKNOWLEDGEMENTS, INCLUDING WITHOUT LIMITATION THAT THE PURCHASER IS A QIB.

This Confidential Information does not constitute any form of commitment or recommendation on the part of the Company or the Managers or any of their respective subsidiaries or associated companies. Neither this Confidential Information, nor any other written or oral information made available to any recipient or its advisers, shall constitute or be deemed to give rise to any contracted or other obligation. A proposal regarding the Company's assets will only give rise to any contractual obligation on the part of the Company when a definitive agreement has been executed.

The Managers is acting as exclusive financial adviser to the Company in relation to the Transaction. Any prospective participants are recommended to seek their own independent financial advice.

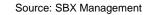
The Company expressly reserves the right, in its sole discretion, at any time and in any respect, to amend, modify or terminate the Transaction, to terminate discussions with any or all prospective participants, to reject any or all proposals or to negotiate with any party with respect to a transaction involving the Company.

This Presentation is subject to Norwegian law, and any dispute arising in respect of this Presentation is subject to the exclusive jurisdiction of Norwegian courts with Oslo city court (Nw: Oslo tingrett) as exclusive venue.



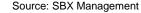
## **Estimated P&L**

INCOME STATEMENT							
All figures in USD millions	Q4 2014	Q1 2015	Q2 2015	Q3 2015	Q4 2015	2015	2016
• • •	20.6	44.5	24.2	20.0	22.0		404.0
Contract revenue	23.6	41.5	31.2	38.9	32.8	144.4	131.3
MC revenue Total revenue	5.4	2.0	2.0	2.0	2.0	8.0	16.5
l otal revenue	29.0	43.5	33.2	40.9	34.8	152.4	147.8
Cost of sales	(31.7)	(31.2)	(25.3)	(26.5)	(24.9)	(107.8)	(84.3)
Cost savings	-	0.7	1.6	2.0	2.5	6.8	9.9
Cost of sales	(31.7)	(30.5)	(23.7)	(24.4)	(22.4)	(101.0)	(74.4)
SG&A	(6.1)	(4.3)	(4.3)	(4.3)	(4.3)	(17.0)	(17.0)
SG&A	(6.1)	(4.3)	(4.3)	(4.3)	(4.3)	(17.0)	(17.0)
Other income (expenses), net	-	-	-	-	-	-	-
EBITDA	(8.8)	8.7	5.3	12.2	8.1	34.3	56.3
Depreciation	(5.6)	(5.9)	(6.0)	(6.2)	(6.4)	(24.5)	(21.5)
Amortization	(2.5)	(1.4)	(1.4)	(1.4)	(1.4)	(5.6)	(10.7)
Impairment	-	-	-	-	-	-	-
EBIT	(16.8)	1.5	(2.1)	4.6	0.3	4.2	24.2
Interest on Bridge	(0.5)	(0.3)	<u>-</u>	_	_	(0.3)	_
New Bond Coupon	-	-	_	_	_	-	_
Hawk Lease	(0.2)	(0.2)	(0.2)	(0.1)	(0.1)	(0.6)	(0.5)
Loss on reclassification of bond		, ,	, ,	, ,	` ,	, ,	
loan	-	-	-	-	-	-	-
Gain on Insurance Claim	-	2.0	-	-	-	2.0	-
Tax	(1.1)	(1.0)	(0.8)	(1.0)	(8.0)	(3.6)	(3.3)
Discontinued operations	-	-	-	-	-	-	-
Net Profit	(18.6)	2.0	(3.1)	3.5	(0.6)	1.8	20.4
_							



### **Estimated Cash Flow**

CASH FLOW STATEMENT							
All figures in USD millions	Q4 2014	Q1 2015	Q2 2015	Q3 2015	Q4 2015	2015	2016
Cash flow generated by/(used for) operations							
Net profit/ (loss)	(18.6)	2.0	(3.1)	3.5	(0.6)	1.9	20.4
Depreciation, amortization and impairment	8.0	7.3	7.4	7.6	7.8	30.1	32.2
Loss on reclassification of bond	-	-	-	-	-	-	-
Interest expense, net	0.7	0.4	0.1	0.1	0.1	0.8	0.5
Changes in working capital	(11.6)	(15.1)	0.8	(2.9)	1.3	(15.9)	(1.8)
Charterhire (accrued)	2.8	-	-	-	-	-	-
Hawk Lease Accrued	0.7	-	-	-	-	-	-
Cash flow generated by/(used for) operations	(17.9)	(5.4)	5.2	8.3	8.6	16.8	51.3
Cash flow used for investing							
Capital expenditure (maintenance)	_	(2.3)	(2.3)	(2.4)	(4.0)	(11.0)	(11.2)
Capital expenditure (upgrade)	-	` -	(1.3)	(1.9)	(1.9)	(5.0)	(10.0)
Multi-client investment	-	_	-	-	-	-	(13.2)
Cash flow used for investing activities	-	(2.3)	(3.5)	(4.3)	(5.9)	(16.0)	(34.4)
Cash flow available for debt repayment	(17.9)	(7.7)	1.7	4.0	2.8	0.8	16.9
Bridge raised / (repaid)	15.0	(15.0)	-	-	-	(15.0)	-
New Equity	-	35.0	-	-	-	35.0	-
Total restructuring costs	(0.8)	(7.3)	-	-	-	(7.3)	
Hawk lease Payment	(1.1)	(1.1)	(1.1)	(1.2)	(1.2)	(4.6)	(1.2)
Interest on Bridge	(0.5)	(0.3)	-		-	(0.3)	-
New Bond Coupon		· -	_	_	-	-	-
Interest on Hawk Lease	(0.1)	(0.2)	(0.1)	(0.1)	(0.1)	(0.5)	(0.5)
Change in restricted cash	` - '	(2.3)	-	-	` - ´	(2.3)	, ,
Net cash used in financing activities	12.5	8.9	(1.3)	(1.3)	(1.3)	5.1	(1.7)
Starting cash balance	10.0	4.6	5.8	6.3	9.0	4.6	10.5
Change in cash	(5.4)	1.2	0.4	2.7	1.5	5.9	15.2
Ending cash balance	4.6	5.8	6.3	9.0	10.5	10.5	25.7



### **Estimated Balance Sheet**

All figures in USD millions	Q4 2014	Q1 2015	Q2 2015	Q3 2015	Q4 2015	2015	2016
ASSETS							
Non current assets							
Property, plant and equipment	107.3	103.8	101.3	99.4	98.8	98.8	94.8
MultiClient Investment	18.6	17.2	15.8	14.4	13.0	13.0	19.3
Long term investments	0.1	0.1	0.1	0.1	0.1	0.1	0.1
Goodwill	1.3	1.3	1.3	1.3	1.3	1.3	1.3
Total	127.3	122.3	118.4	115.1	113.2	113.2	115.5
Current assets							
Inventories	5.5	4.3	3.8	3.8	3.9	3.9	3.7
Trade receivables and other current assets	42.3	49.5	44.5	48.8	44.8	44.8	46.1
Restricted Cash	2.7	0.4	0.4	0.4	0.4	0.4	0.4
Available Cash and Cash Equivalents	1.9	5.4	5.9	8.6	10.1	10.1	25.3
Total	52.4	59.6	54.6	61.6	59.2	59.2	75.5
Total Assets	179.7	181.9	173.0	176.7	172.4	172.4	191.0
LIABILITIES							
Equity	10.8	135.0	132.0	135.5	134.9	134.9	155.3
Current liabilities							
Trade and othe payables	51.3	42.2	37.5	38.8	36.3	36.3	35.6
Loans and borrowings	96.8	-	-	-	_	-	-
Bridge	15.0	-	-	-	-	-	_
Hawk Lease	5.8	4.7	3.6	2.4	1.2	1.2	(0.0)
Total	168.9	46.9	41.0	41.2	37.5	37.5	35.6

## **Summary of risk factors**

Investing in the equity involves inherent risks. Before deciding whether or not to invest in the shares, an investor should consider carefully all of the information set forth in this presentation and otherwise available, and in particular, the specific risk factors described in the listing prospectus dated 3 February 2014 (the "2014 Prospectus"). An investment in the shares is suitable only for investors who understand the risk factors associated with this type of investment and who can afford a loss of all or part of the investment.

A summary of the risks described in the 2014 Prospectus is listed below. The 2014 Prospectus was made public as an attachment to the Company's press release on 3 February 2014, and is also available on <a href="http://hugin.info/136336/R/1758705/594639.pdf">http://hugin.info/136336/R/1758705/594639.pdf</a>. If any of these risks described therein materialize, individually or together with other circumstances, they may have a material adverse effect on the Group's business, financial condition, results of operations and cash flow, which may cause a decline in the value and trading price of the shares that could result in a loss of all or part of any investment in the shares. The order in which the risks are presented below is not intended to provide an indication of the likelihood of their occurrence nor of their severity or significance.

- Macroeconomic fluctuations and market risks
- Variability of operating results etc.
- Industry and competition related risks
- Service life and technical risks
- Charters
- Possible liabilities
- New build programs
- Dependence on few assets
- Risks related to business models
- Risks related to international operations
- Political risks
- Risk of war, other armed conflicts and piracy
- Loss of key employees

- Contractual risks
- Operational risks
- Technological risks
- Fleet risks
- Environmental risk
- Financial risks
- Liquidity risks
- Risks related to performance shares and liquidated damages
- Risks related to debt arrangements
- Risk associated with exchange rate fluctuations
- Risk associated with interest rate
- Tax
- Share price volatility

For a full description of the risks factors that apply, please refer to the 2014 Prospectus