



Photo: Drilling at Johan Sverdrup field

# First quarter 2016

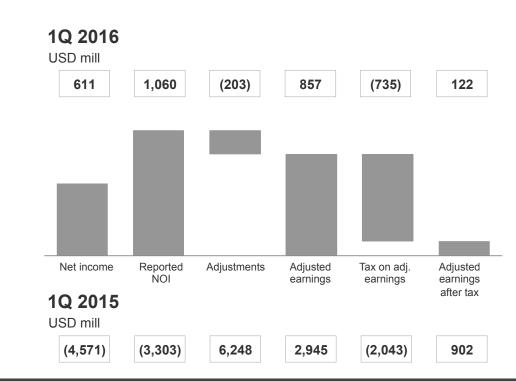
- Financial results affected by low price environment
- Strong operational performance
- Continue to capture cost reductions and efficiency gains
- Maintaining dividend of USD 0.2201 per share, with 5% discounted scrip dividend option<sup>1)</sup>





### Financial results

- Adjusted results materially impacted by lower prices
- Sustained high operational quality
- Adjusted opex and SG&A down 20% YoY





# Adjusted earnings by segment

### **D&P Norway**

- Strong operational performance, production efficiency >90%
- 25% reduction in adjusted opex and SG&A per boe in NOK
- DD&A per boe down 7% in NOK

#### **D&P** International

- Low realised prices lead to negative adjusted earnings
- 14% reduction in adjusted opex and SG&A per boe
- DD&A per boe reduced by 13%<sup>1)</sup>

#### **MMP**

- Weaker results from Natural Gas Europe
- Strong results from liquid trading in a contango market
- Low tax rate

USD mill	Pre tax	After tax	Pre tax	After tax	Pre tax	After tax
1Q'16	1,301	463	(800)	(647)	431	355
1Q'15	2,443	730	(282)	(389)	890	628

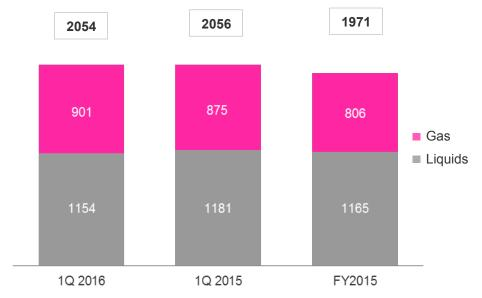


## Strong production performance

- Sustained high production regularity
- Starting and ramping up new fields
- Higher maintenance impact in next quarters

### **Equity production**

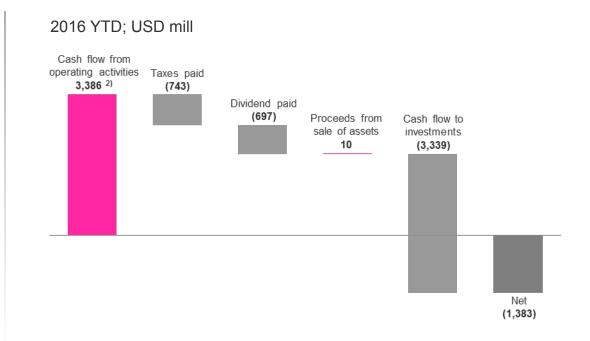






### Cash flow 2016

- Cash flow from operations impacted by lower prices
- Organic capital expenditure according to plan<sup>1)</sup>
- Adjusted net debt to capital employed of 28.1%



<sup>1)</sup> Cash flow to investments include financial investment with cash impact of USD 541 mill for 11.93% in Lundin Petroleum






# Outlook 2016

Capex	USD ~13 bn <sup>1)</sup>
Production	~1% organic CAGR (2014-17)
Maintenance	60 mboe per day 55 mboe per day in 2Q
Exploration	USD ~2.0 bn <sup>1)</sup>





Thank you





### Forward-looking statements

This presentation contains certain forward-looking statements that involve risks and uncertainties. In some cases, we use words such as "ambition", "continue", "could", "estimate", "expect", "focus", "likely", "may", "outlook", "plan", "strategy", "will", "quidance" and similar expressions to identify forward-looking statements. All statements other than statements of historical fact, including, among others, statements regarding future financial position, results of operations and cash flows; changes in the fair value of derivatives; future financial ratios and information; future financial or operational portfolio or performance; future market position and conditions; business strategy; growth strategy; future impact of accounting policy judgments; sales, trading and market strategies; research and development initiatives and strategy; projections and future impact related to efficiency programmes, market outlook and future economic projections and assumptions; competitive position; projected regularity and performance levels; expectations related to our recent transactions and projects, completion and results of acquisitions, disposals and other contractual arrangements; reserve information; future margins; projected returns; future levels, timing or development of capacity, reserves or resources; future decline of mature fields; planned maintenance (and the effects thereof); oil and gas production forecasts and reporting; domestic and international growth, expectations and development of production, projects, pipelines or resources; estimates related to production and development levels and dates; operational expectations, estimates, schedules and costs; exploration and development activities, plans and expectations; projections and expectations for upstream and downstream activities; oil, gas, alternative fuel and energy prices; oil, gas, alternative fuel and energy supply and demand; natural gas contract prices; timing of gas off-take; technological innovation, implementation, position and expectations; projected operational costs or savings; projected unit of production cost; our ability to create or improve value; future sources of financing; exploration and project development expenditure; effectiveness of our internal policies and plans; our ability to manage our risk exposure; our liquidity levels and management; estimated or future liabilities, obligations or expenses and how such liabilities, obligations and expenses are structured; expected impact of currency and interest rate fluctuations; expectations related to contractual or financial counterparties; capital expenditure estimates and expectations; projected outcome, objectives of management for future operations; impact of PSA effects; projected impact or timing of administrative or governmental rules, standards, decisions, standards or laws (including taxation laws); estimated costs of removal and abandonment; estimated lease payments, gas transport commitments and future impact of legal proceedings are forward-looking statements. You should not place undue reliance on these forward-looking statements. Our actual results could differ materially from those anticipated in the forward-looking statements for many reasons.

These forward-looking statements reflect current views about future events and are, by their nature, subject to significant risks and uncertainties because they relate to events and depend on circumstances that will occur in the future. There are a number of factors that could cause actual results and developments to differ materially from those expressed or implied by these forward-looking statements, including levels of industry product supply, demand and pricing; price and availability of alternative fuels; currency exchange rate and interest rate fluctuations; the political and economic policies of Norway and other oil-producing countries; EU directives; general economic conditions; political and social stability and economic growth in relevant areas of the world; the sovereign debt situation in Europe; global political events and actions, including war, terrorism and sanctions; security breaches; situation in Ukraine; changes or uncertainty in or noncompliance with laws and governmental regulations; the timing of bringing new fields on stream; an inability to exploit growth or investment opportunities; material differences from reserves estimates; unsuccessful drilling; an inability to find and develop reserves; ineffectiveness of crisis management systems; adverse changes in tax regimes; the development and use of new technology; geological or technical difficulties; operational problems; operator error; inadequate insurance coverage; the lack of necessary transportation infrastructure when a field is in a remote location and other transportation problems; the actions of competitors; the actions of field partners; the actions of governments (including the Norwegian state as majority shareholder); counterparty defaults; natural disasters and adverse weather conditions, climate change, and other changes to business conditions; an inability to attract and retain personnel; relevant governmental approvals; industrial actions by workers and other factors discussed elsewhere in this report. Additional information, including information on factors that may affect Statoil's business, is contained in Statoil's Annual Report on Form 20-F for the year ended December 31, 2015, filed with the U.S. Securities and Exchange Commission, which can be found on Statoil's website at www.statoil.com.

Although we believe that the expectations reflected in the forward-looking statements are reasonable, we cannot assure you that our future results, level of activity, performance or achievements will meet these expectations. Moreover, neither we nor any other person assumes responsibility for the accuracy and completeness of the forward-looking statements. Unless we are required by law to update these statements, we will not necessarily update any of these statements after the date of this report, either to make them conform to actual results or changes in our expectations.



### Investor Relations in Statoil

E-mail: irpost@statoil.com

#### **Investor Relations Europe**

Peter Hutton	Senior Vice President	phutt@statoil.com	+44 788 191 8792
Lars Valdresbråten	IR Officer	lava@statoil.com	+47 40 28 17 89
Erik Gonder	IR Officer	ergon@statoil.com	+47 99 56 26 11
Gudmund Hartveit	IR Officer	guhar@statoil.com	+47 97 15 95 36
Anca Jalba	IR Officer	ancj@statoil.com	+47 41 07 79 88
Marius Javier Sandnes	Senior Consultant	mjsan@statoil.com	+47 90 15 50 93
Sunniva Furnes	Senior Consultant	sfur@statoil.com	+47 97 01 50 06
Investor Deletions HOA 0 Consider			

#### **Investor Relations USA & Canada**

Morten Sven Johannessen	Vice President	mosvejo@statoil.com	+1 203 570 2524
leva Ozola	IR Officer	ioz@statoil.com	+1 713 485 2682

