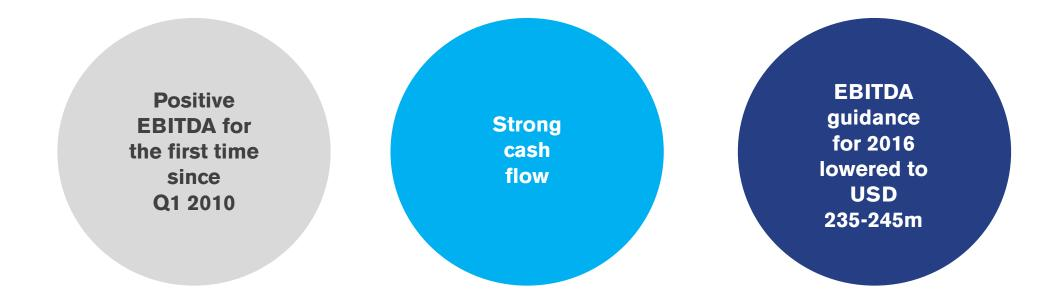
## Icelandair Group Presentation of Q1 2016 results

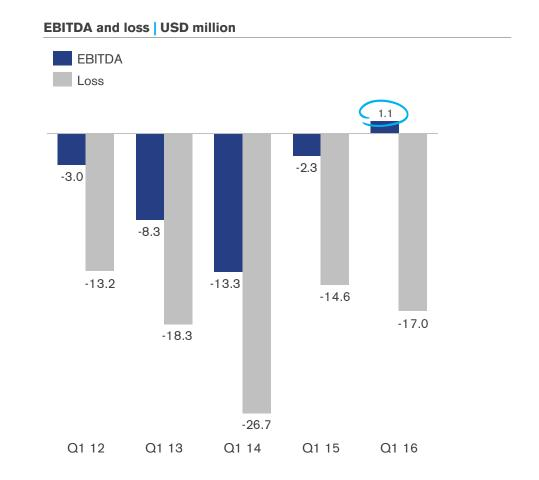
## **Highlights**





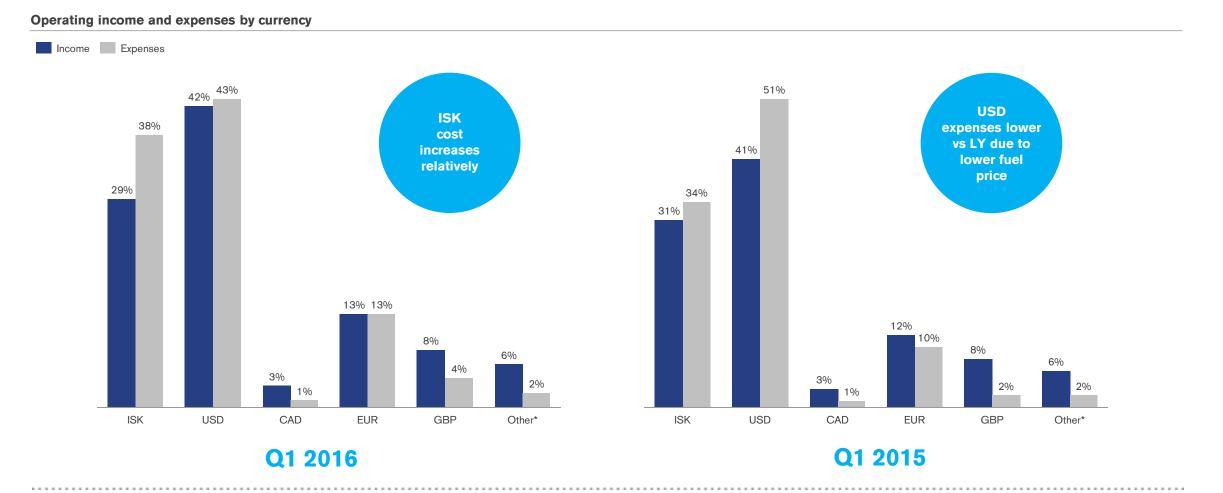
## **EBITDA** ratio up by 1.7 percentage points between years

USD million	Q1 2016	Q1 2015	% Chg.
Operating Income	211.8	186.1	14%
Salaries and related expenses	71.5	57.1	25%
Aircraft fuel	34.1	43.6	-22%
Aircraft lease	5.4	5.7	-5%
Aricraft handling, landing and communication	19.6	14.9	32%
Aircraft maintenance expenses	21.0	17.7	18%
Other expenses	59.1	49.4	20%
Operating expenses	210.7	188.3	12%
EBITDA	1.1	-2.3	-
EBIT	-20.7	-19.3	-
EBT	-21.3	-18.3	-
Loss for the period	-17.0	-14.6	-
EBITDA ratio	0.5%	<b>-1.2</b> %	1.7 ppt
EBITDAR	9.5	6.2	-
EBITDAR ratio	<b>4.5</b> %	3.3%	1.2 ppt





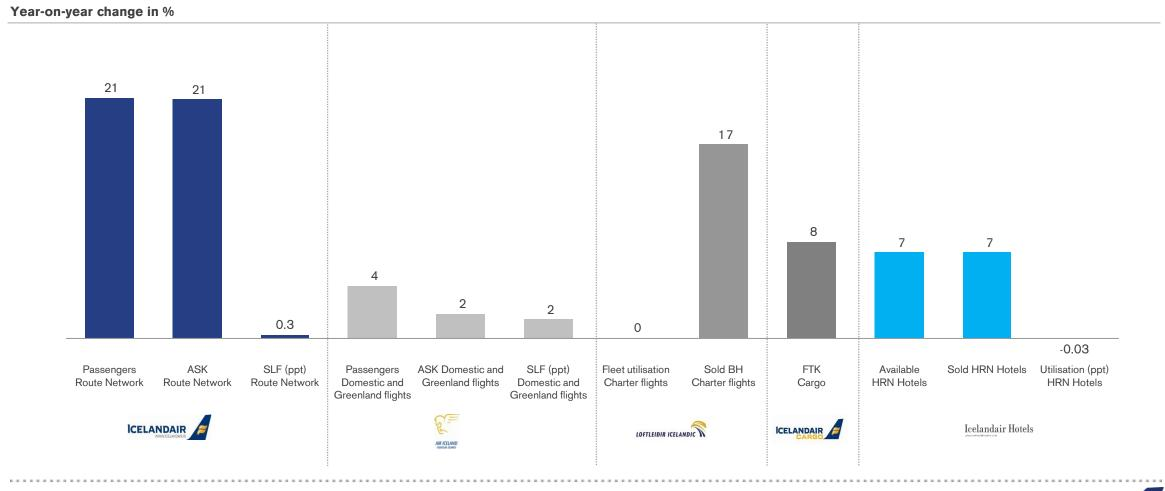
## ISK deficit increased between years while USD outflow decreased



#### 

Other\* mainly the Scandinavian currencies

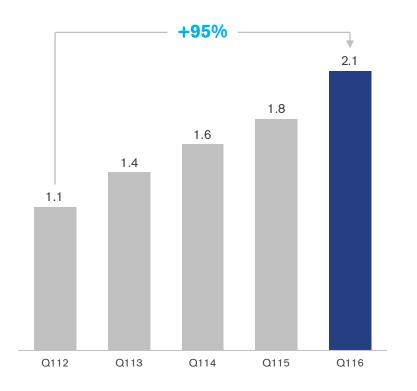
## Growth in all our businesses in Q1 2016



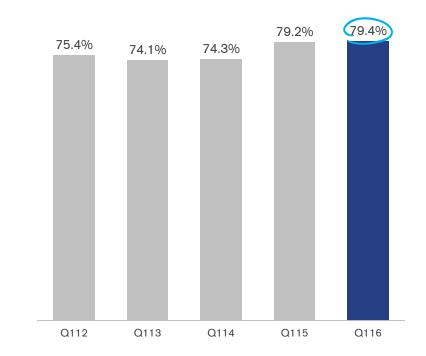


## **Record load factor of 79.4% on top of 21% capacity increase**

Available seat km (ASK) per quarter | billions

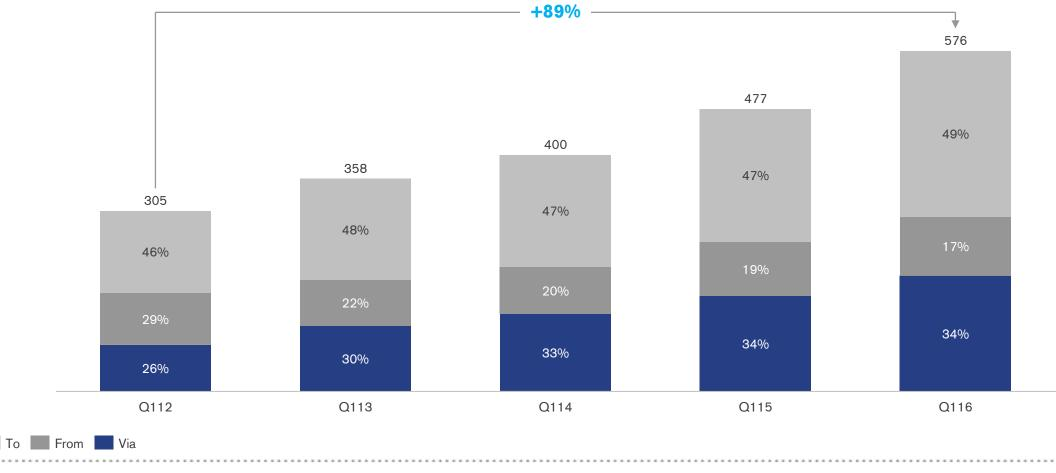








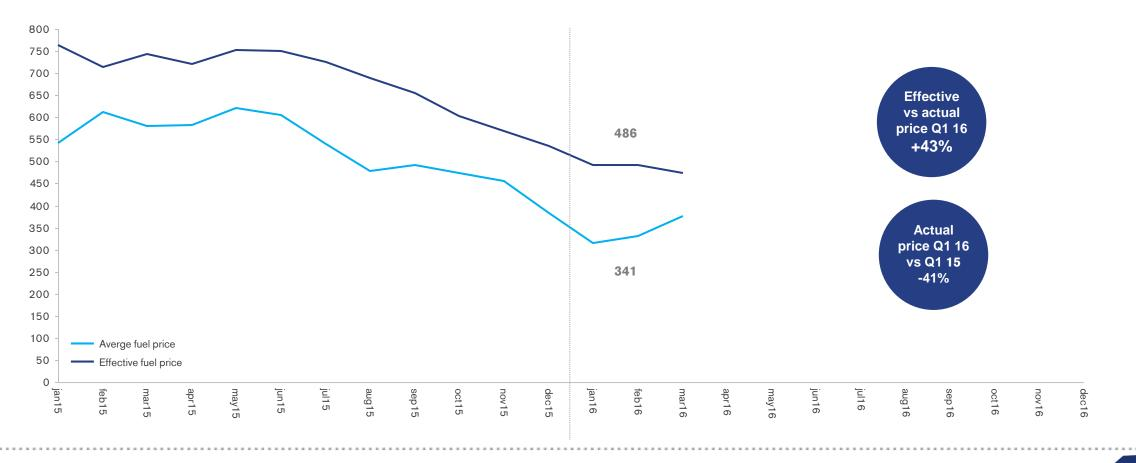
## **TO** market the largest market in **Q1** 2016





## Effective fuel price was 43% higher than the average world fuel price in Q1

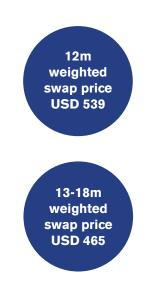






## 55% of estimated usage for the next 12 months has been hedged

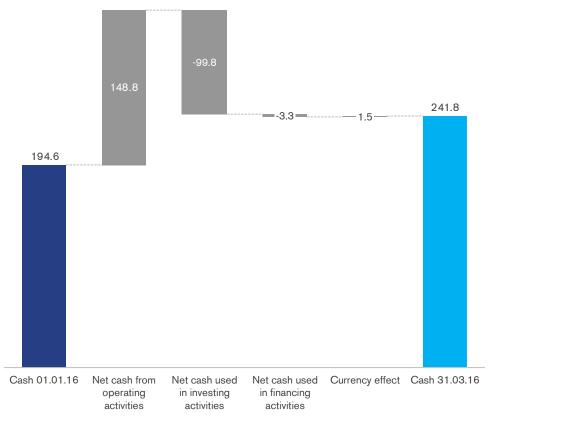
Deviad	Estimated	Swap	%	Av. swap	
Period	usage (tons)	volume	hedged	price USD	
Apr 16	22,045	12,630	57%	616	
May 16	32,435	19,720	61%	643	
Jun 16	41,200	23,700	58%	637	
Jul 16	43,760	23,800	54%	592	
Aug 16	43,816	24,700	56%	536	
Sep 16	38,878	22,600	58%	521	
Oct 16	31,472	18,500	59%	514	
Nov 16	24,340	12,500	51%	499	
Dec 16	23,738	13,500	57%	470	
Jan 17	24,727	11,250	45%	399	
Feb 17	21,251	10,250	48%	399	
Mar 17	24,722	12,000	49%	443	
12 months	372,384	205,150	55%		
Apr 17	27,174	-	-	-	
May 17	32,618	-	-	-	
Jun 17	40,836	4,000	10%	456	
Jul 17	43,147	4,000	9%	471	
Aug 17	43,281	4,000	9%	469	
Sep 17	38,306	-	<u> </u>	-	
13-18 months	225,363	12,000	5%		



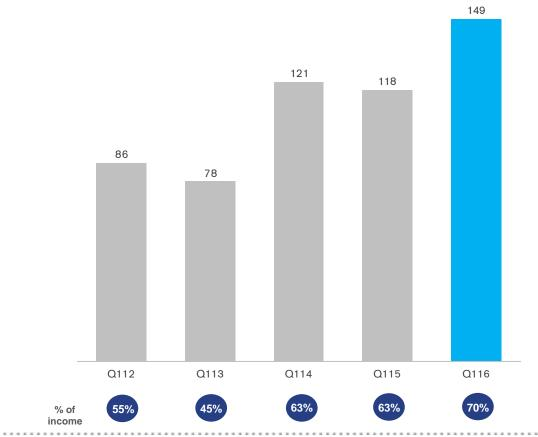


## Strong underlying cash flow

#### Changes in cash in Q1 2016 USD million

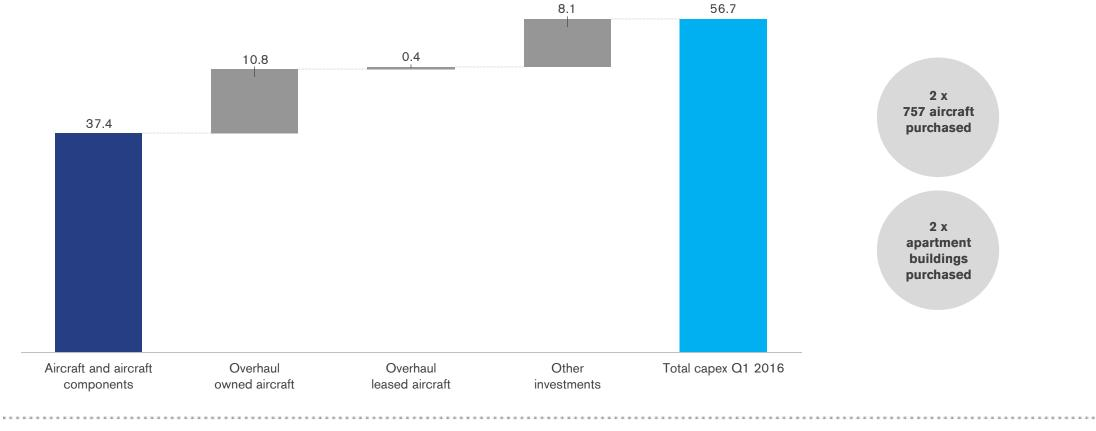


#### Net cash from operations and as % of income USD million





## Capex totalled USD 56.9 million in Q1 2016



11

## Equity ratio 37%

USD million	31.03 16	31.12 15	31.03 15
Assets			
Operating Assets	456,6	419,1	325,8
Intangible assets	173,9	172,7	173,6
Other non-current assets	55,1	45,8	21,7
Total non-current assets	685,6	637,6	521,2
Other current-assets	165,3	120,3	149,8
Short term investments	59,9	19,5	39,3
Cash and cash equivalents	241,8	194,6	282,7
Total current assets	467,0	334,4	471,7
Total assets	1.152,5	972,0	993,0

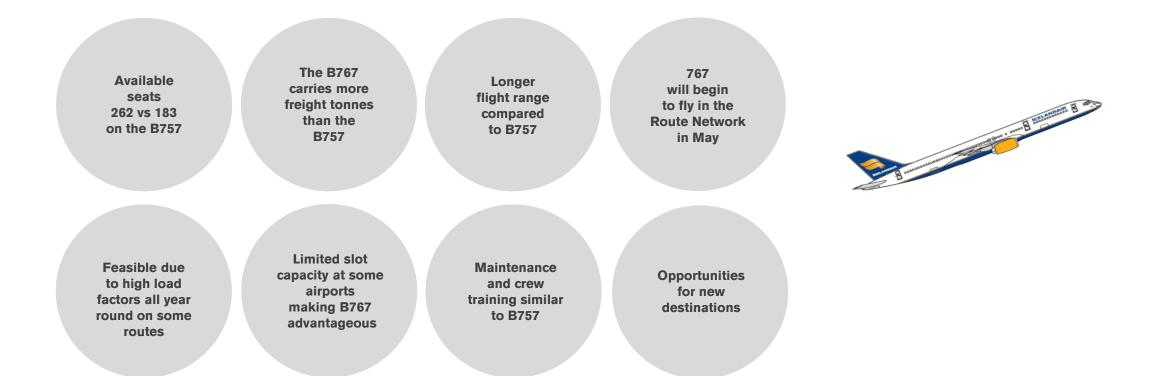


. . . .

USD million	31.03 16	31.12 15	31.03 15
Equity and liabilities			
Stockholders equity	421,7	456,5	335,6
Loans and borrowings non-current	52,6	55,4	68,6
Other non-current liabilities	43,0	44,1	29,8
Total non-current liabilities	95,6	99,5	98,4
Loans and borrowings current	10,3	10,1	12,2
Trade and other payables	280,2	219,7	249,0
Deferred income	344,7	186,1	297,8
Total current liabilities	635,2	415,9	559,0
Total equity and liabilities	1.152,5	972,0	993,0
Equity ratio	37%	47%	34%
Current ratio	0,74	0,80	0,84
Net interest bearing debt	-238,8	-148,6	-241,2
Interest bearing debt	62,9	65,5	80,8



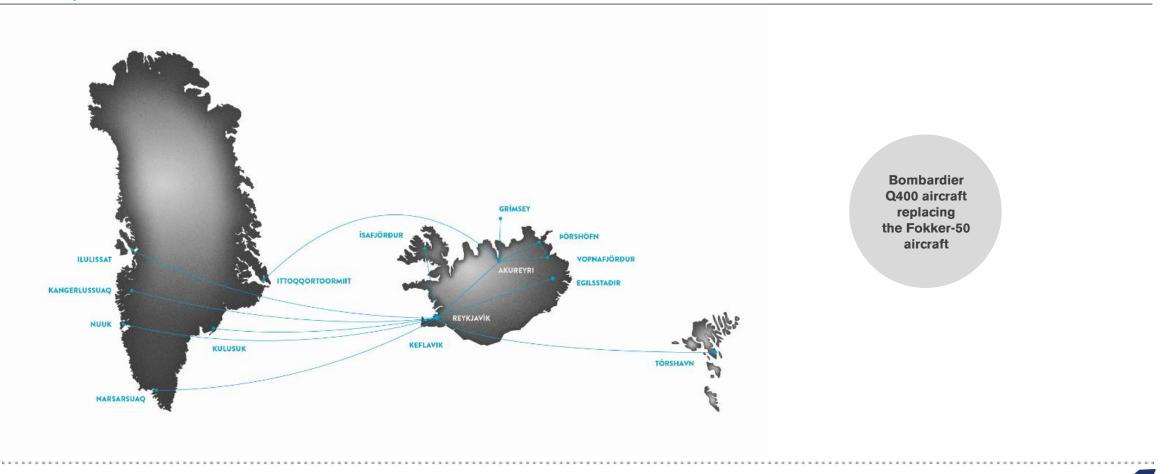
# Two Boeing 767 aircraft to fly in the Route Network – the first wide-body aircraft in the fleet since 2006





## The first Bombardier Q400 arrived in early March

Route map | Regional airline operations





Continued growth in our hotel operation with the opening of the first Canopy hotel world wide in Reykjavik in the beginning of June



#### 2017

Opening in in cooperation with Hilton Worldwide 50 rooms

#### 2018

CURIO Opening in in cooperation with Hilton Worldwide 160 rooms

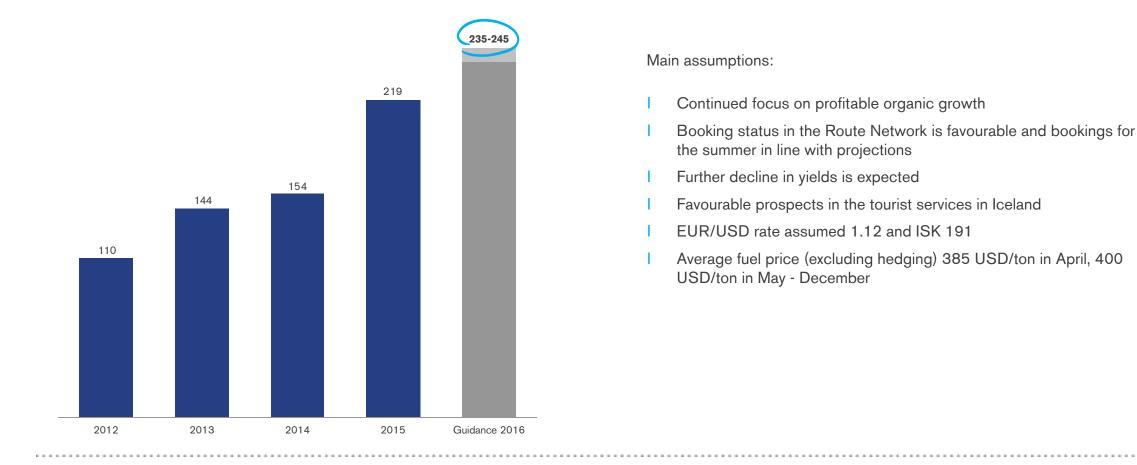
#### 2018

Opening of a Hotel at Mývatn in the North of Iceland



## EBITDA guidance for 2016 lowered from USD 245-250 to USD 235-245 million

#### EBITDA development 2012-2016 | USD millions





### Icelandair Group

Reykjavík Airport 101 Reykjavík Iceland Tel: +354 50 50 300 Fax: +354 50 50 389 info@icelandairgroup.is Copyright © Icelandair Group All rights reserved.