

AB KLAIPĖDOS NAFTA UNAUDITED FINANCIAL RESULTS FOR THE 1st QUARTER 2017



AB KLAIPĖDOS NAFTA (KN) WEBINAR – PRESENTATION OF THE UNAUDITED FINANCIAL RESULTS FOR THE Q1 OF 2017



Mindaugas Jusius General Manager



Marius Pulkauninkas Director of finance and administrative department



CONTENT

- About the Company
- Highlights
- Financial results
- Other information



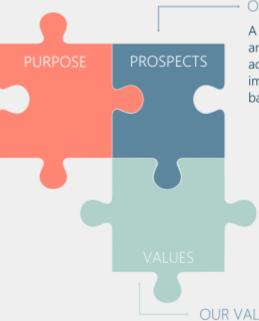
ABOUT THE COMPANY



MISSION, VISION, VALUES

OUR MISSION

Ensure reliable and effective supply of LNG and transhipment of oil products.



OUR VISION

A reliable operator of oil and LNG terminals that adds value through implemented projects and balanced expansion.

OUR VALUES

Initiative, transparency, professionalism and reliability, social responsibility.



ACTIVITIES OF THE COMPANY



OIL TERMINALS



KLAIPÉDA OIL TERMINAL



SUBAČIUS OIL TERMINAL

LNG TERMINALS



KLAIPĖDA LNG TERMINAL



KLAIPĖDA SMALL-SCALE LNG TERMINAL



HIGHLIGHTS



DECISIONS OF ORDINARY GENERAL MEETING OF SHAREHOLDERS

The decisions of the Annual General Meeting of shareholders of the Company held on the 21st April 2017:

- Approved the audited Financial Statements and Annual report of AB Klaipedos nafta for the year 2016
- Approved the Company's profit available for appropriation (total EUR 13.8 million):
 - For dividends 70% of net profit or EUR 9.7 million (EUR 0.025 per share)
 - For legal and other reserves EUR 4.1 million.
- Assigned the audit company UAB Ernst & Young Baltic to perform the audit of the Financial Statements of the Company the years 2017 and 2018; the total fee – EUR 48 thousand.
- Approved the decision of the Company's board to sign loan agreement with Nordic Investment Bank:
 - The maximum amount of the loan EUR 20.7 million.
 - Interest: floating interest rate of 1,20% margin adding 6 month Euribor.



HIGHLIGHTS OF Q1 2017

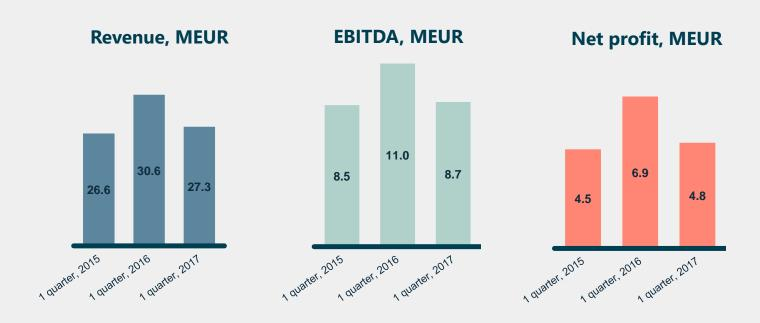
- The Board of the Company international. The Supervisory Council of AB Klaipėdos Nafta adopted elected Bjarke Palsson for the Board Member of the Company from 24th January 2017.
- Change in Company's management. After resignation of Company's General Manager Mantas Bartuška in the end of 2016, from 11th April 2017 Mindaugas Jusius was approved by the Board of the Company as new General Manager. Marius Pulkauninkas was an acting General Manager during interim period.
- Allocated Liquefied Natural Gas Terminal Capacities to AB Achema 5,839.9 thousand MWh, usage period: from the 1st of April 2017 until the 30th of September 2017. The capacities at the Terminal are also allocated for UAB Lietuvos dujų tiekimas and UAB LITGAS.
- The allocation of capacities of the Liquefied Natural Gas Terminal. On 25th of April 2017 the Company invited the potential users of the LNG Terminal to submit their requests for allocation of LNG terminal capacities for the upcoming Gas Year (lasting from the 1st of October, 2017 to the 30th of September, 2018).
- Corporate Social Responsibility report. In 7th April 2017 announced AB Klaipedos nafta Social responsibility report for the year 2016.



FINANCIAL RESULTS

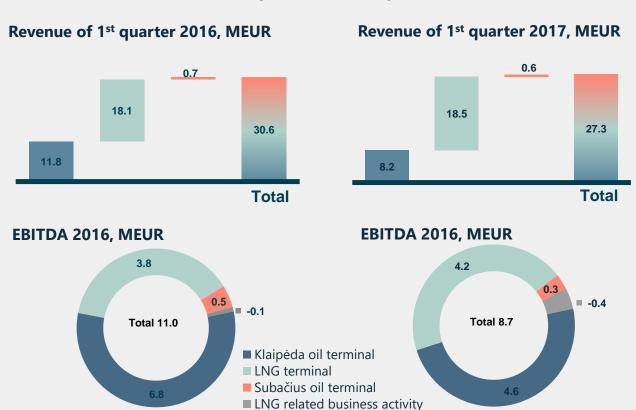


REVENUE, EBITDA, NET PROFIT (UNAUDITED)





STRUCTURE OF SALES REVENUE AND EBITDA BASED ON OPERATING SEGMENTS (UNAUDITED)





KLAIPĖDA OIL TERMINAL RESULTS FOR Q1 2017

BUSINESS FACTORS:

During 1st quarter 2017 Oil terminal reloaded 33.6 per cent less oil products compared to same period in 2016. The reduce in transshipment volume is explained by:

- the reduce in transit cargos from Belorussia refineries in connection with reduction of crude oil supply into these refineries.
- At this moment the oil supply to the refineries is renewed.
- an earlier than last year executed turnaround of AB ORLEN Lietuva refinery and respectively temporary reduction of transhipment of this company.

MEUR	Q1 2016	Q1 2017
Revenue	11.8	8.1
Net profit	4.7	2.6
EBITDA	6.8	4.6





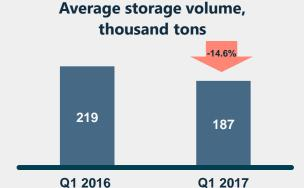
SUBAČIUS OIL TERMINAL RESULTS FOR Q1 2017

BUSINESS FACTORS:

Oil product storage quantities has reduced in 2017 that accordingly affected sales revenues.

Transshipment in Subačius oil terminal amounted to 29.4 thousand tons in 1st quarter 2017 (1st quarter 2016 – 26 thousand tons).

MEUR	Q1 2016	Q1 2017
Revenue	0.7	0.6
Net profit	0.2	0.1
EBITDA	0.5	0.3







LNG TERMINAL RESULTS FOR Q1 2017

BUSINESS FACTORS:

During 1st quarter 2017 3 LNG carriers have been accepted, which have delivered 147.1 thousand tons of LNG;

In the 1st quarter LNG reloading service from FSRU was held for the first time. 2 LNG small carriers have been accepted, which reloaded 11 thousand tons of LNG.

*Based on the profit calculation methodic of the regulated activity the normalized profit for the total year 2017 in preliminary calculations would be EUR 3.2 million.

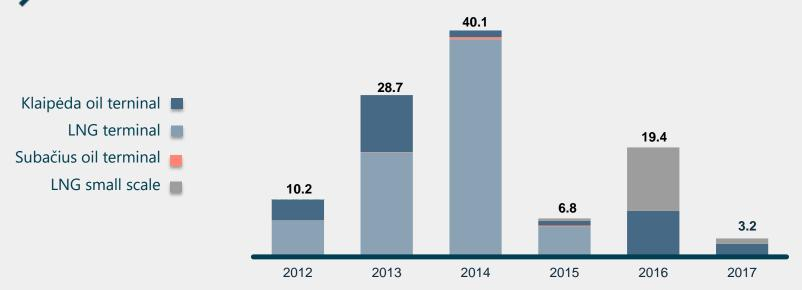
MEUR	Q1 2016	Q1 2017*	
Revenue	18.1	18.5	
Net profit	2.1	2.5	
EBITDA	3.8	4.2	

Re-gasification, thousand MWh





INVESTMENTS OF THE COMPANY, EUR MILLION





FINANCIAL FIGURES (UNAUDITED)

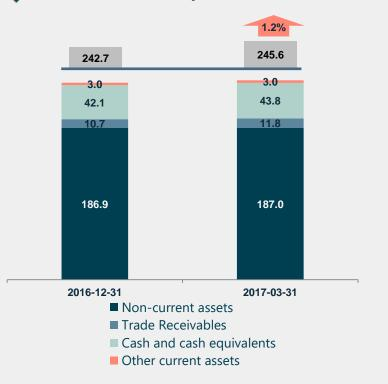
MEUR	Q1 2016	Q1 2017	Change, %
Sales Revenue	30.6	27.3	-10.8%
Gross profit	8.9	6.5	-27.0%
EBITDA	11.0	8.7	-20.9%
Profit before taxation (EBIT)	7.6	5.2	-31.6%
Net profit	6.9	4.8	-30.4%
Gross profit margin	29.1%	23.8%	
EBITDA margin	35.6%	31.9%	
Net profit margin	22.5%	17.6%	
Return on equity (ROE)*	12.8%	5.9%	
Return on assets (ROA)*	9.8%	4.7%	
Profit per share (EPS), EUR/share	0.018	0.013	-27.8%
Average number of shares	380,606,184	380,606,184	-

^{*} Ratios are calculated for the last 12 month period.

N_®

BALANCE SHEET (UNAUDITED)

Assets, MEUR



Equity and liabilities, MEUR





QUESTIONS & ANSWERS



THANK YOU

AB Klaipėdos nafta

Registered address - Burių str. 19, LT-91003; Klaipėda Lithuania

Tel. +370 46 391772

Fax +370 46 311399

www.kn.lt